


Packing & Loading Presentation & Configurations (20ft Container) Type 02

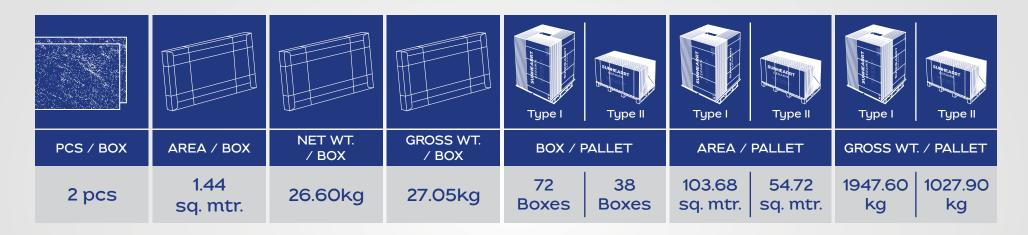
60x120cm

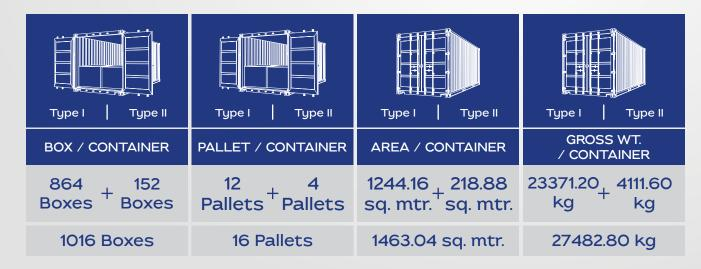


www.sunhearrt.com

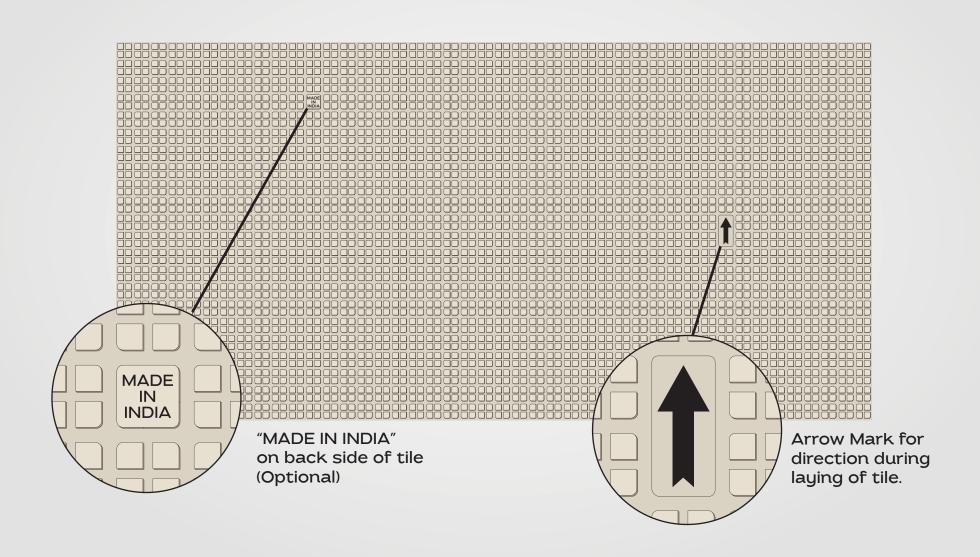


Packing and Loading Presentation & Configuration (20ft Container) of 60x120cm



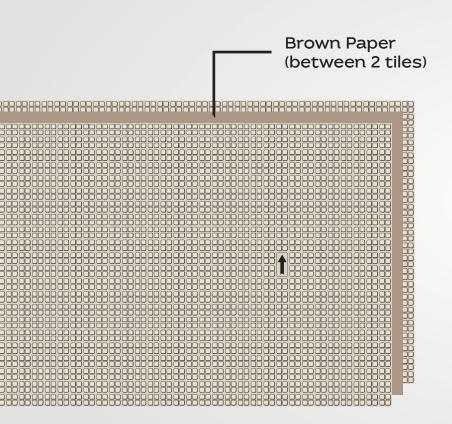




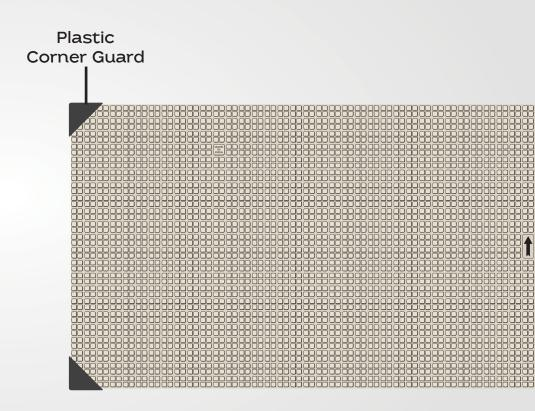








Thin Brown Paper separator is used between two tiles



Plastic Corner Guard being used as corner protector



Empty Tiles Box Weight & Thickness



- 3 ply corrugated box is used for tiles packing
- 2.6mm(Approx) thickness of empty corrugated box





2pcs Tiles Box Weight & Thickness

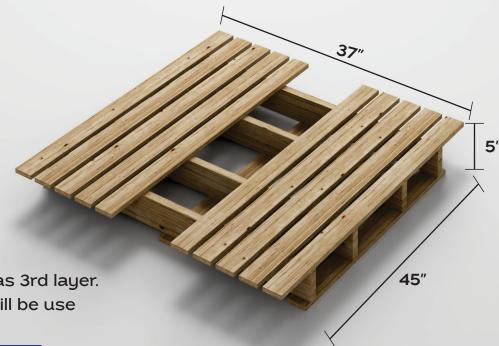


26.60kg(Approx)
Weight of box with packed tiles

20mm(Approx) thickness of complete box







1. Pallet is made of normal wood

2. Shorter planks of 1.5cm thickness as 3rd layer.

3. Total 10 Number of wooden strip will be use

4. Size of pallet (approx):

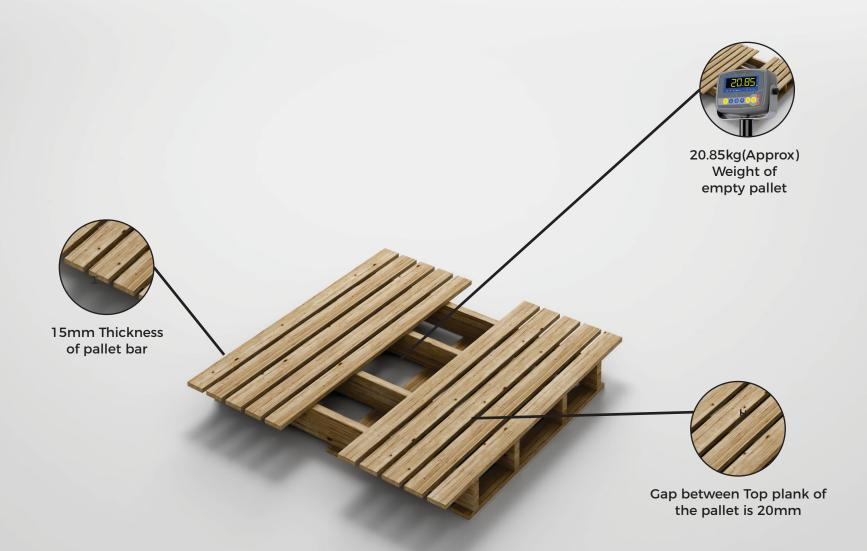
Length	Width	Height
45 inch	37 inch	5 inch
(114.3cm)	(93.98cm)	(12.7cm)

5. Dimensions may vary between ±0-3%













Type - I Step 1 Pallet Packing Process



1st strapping over the entire box set after palletizing.



Type - I Step 2 Pallet Packing Process







- 72 Boxes are tightly arrange in one pallets

- Hard corrugated strip is used to protect pallet corners



Type - I Step 4 Pallet Packing Process



- 4 horizontal & 4 vertical strip is use to tie

- Boxes & wrapped with transparent cling film

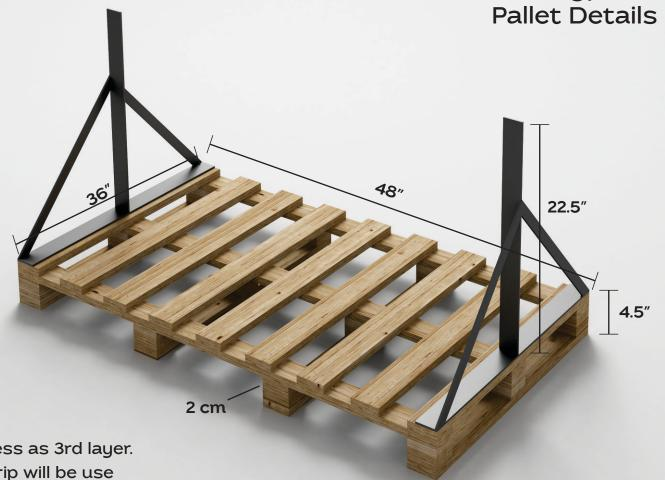


Type - I Step 5 Container Loading Process

- 4 horizontal & 4 vertical straps are used to tie then loading is done in container

SUNHEARRT CERAMIK



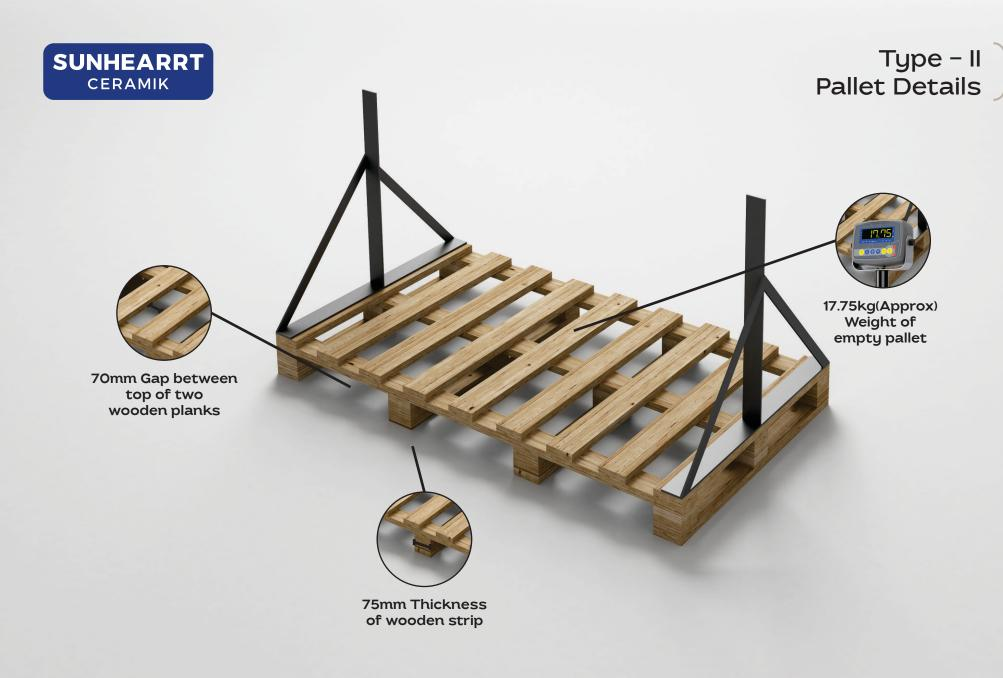


- 1. Pallet is made of normal wood
- 2. Shorter planks of 2cm thickness as 3rd layer.
- 3. Total 9 Number of wooden strip will be use
- 4. Size of pallet (approx):

Length	Width	Wooden Height	Iron Height
48 inch	36 inch	4.5 inch	22.5 inch
(121.92cm)	(91.44cm)	(11.43cm)	(57.15cm)

5. Dimensions may vary between ±0-3%







Type - II Step 1 Pallet Packing Process





Type - II Step 2 Pallet Packing Process



1st Strapping over the entire box set after palletizing.



Type - II Step 3 Pallet Packing Process



- 38 Boxes are tightly arrange in one pallets
- Hard corrugated strip is used to protect pallet corners



Type - II Step 4 Pallet Packing Process



- 3 horizontal & 3 vertical strips are used to tie
- Boxes & wrapped with transparent cling film



SUNHEARRT CERAMIK

20ft Container Loading



Pallet Layer

1 13	бе q <mark>14</mark>	2 15
3	16	4
5	air bag	6
7	air bag	8
9	air bag	10
11	air bag	12

Type-I: 12 Pallets
Type-II: 4 Pallets

Total - 16 Pallets







Fumigation is done as per ISPM-15 by Methyl Bromide



All Wooden pallets are fumigated before loading and Fumigation stamp is marked as visible on bottom of all wooden pallets



CORPORATE OFFICE (AHMEDABAD)

101-103, First Floor, Titanium One, Near Pakwan Cross Roads, S. G. Highway, Ahmedabad - 380 054. Gujarat, INDIA **T.**+91-79-29704833, +91-79-61554444 | **E.** info@sunhearrt.com

MUMBAI OFFICE

301/A, 3rd Floor, Sri Krishna, Opp. Laxmi Industrial Estate, New Link Road, Andheri (W) Mumbai - 400053 (Maharashtra) T. +91-99099 80498 | E. showroom1.mh@sunhearrt.com

DELHI OFFICE

D-1, Mansarovar Garden, New Delhi-110015 **T.** +91-95120 00324 **E.** showroom1.dl@sunhearrt.com

BENGALURU OFFICE

150 Rashtriya Vidyalay Road, Nr. Minerva Circle, Vishweshwarapura, Mavalli, Bangalore - 560004 (Karnataka) T. +91-95120 00270 | E. showroom1.ka@sunhearrt.com

CHENNAI OFFICE

"Megh Towers" Old No. 307, New No. 165,
Poonamallee High Road, Maduravoyal, Chennai - 600095 (Tamilnadu)
T. +91-70944 39491 | E. showroom2.tn@sunhearrt.com

COCHIN OFFICE

1/15–1, Pushpmangalam Estate, Nr. Bhima Jewellery, NH Bye pass, Edappally, Cochin - 682024 (Kerala)

T. +91-74339 70981 | E. showroom1.kl@sunhearrt.com

INTERNATIONAL ENQUIRY

T. +91-99099 88489 | E. export@sunhearrt.com

TOLL FREE: 1800 233 1012

E. info@sunhearrt.com | www.sunhearrt.com















